Course Code : BSCC2001

Course Name: Organic Chemistry I

PROJECTIONS IN ORGANIC MOLECULES GALGOTIAS UNIVERSITY

Name of the Faculty: Dr. Diwakar Chauhan

Course Code : BSCC2001

Course Name: Organic Chemistry I

Projections in Molecules

Visualization of molecules in three dimensions is essential for the study of organic chemistry. Molecular models play an important role in the teaching and understanding of three-dimensional structures. However, many times it is not possible to build molecular models either due to time constraints or due to the nonavailability of molecular modeling kits. Using our own hands in place of modeling kits has been shown to be an effective and viable alternative.

Projections are helpful for the analysis of organic molecules.

UNIVERSITY

Course Code : BSCC2001

Course Name: Organic Chemistry I

Projections in Molecules

Projection is a drawing used to show three dimensional structure of a molecule in two dimensional structure.

UNIVERSITY

There are 3 types of projections:

- 1. Fischer Projection
- 2. Sawhorse Projection
- 3. Newman Projection

Name of the Faculty: Dr. Diwakar Chauhan

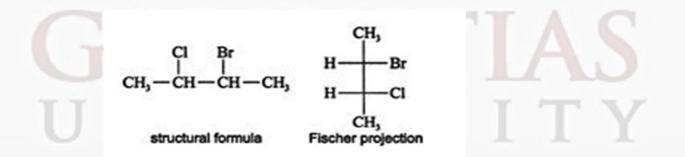
Course Code : BSCC2001

Course Name: Organic Chemistry I

Fischer Projection

The **Fischer projection**, devised by Emil **Fischer** in 1891, is a two-dimensional representation of a three-dimensional organic molecule by **projection**. **Fischer projections** were originally proposed for the depiction of carbohydrates and used by chemists, particularly in organic chemistry and biochemistry.

A Fischer projection or Fischer projection formula is a convention used to depict a stereoformula in two dimension without destroying the stereochemical information, i.e., absolute configuration, at chiral centers.



Name of the Faculty: Dr. Diwakar Chauhan

Course Code : BSCC2001

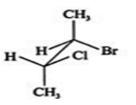
Course Name: Organic Chemistry I

Sawhorse Projection

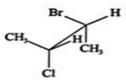
Sawhorse projection is customarily used to show interactions between groups on adjacent carbon atoms in mechanisms. In a sawhorse projection, the backbone carbons are represented by a diagonal line, and the terminal carbons are shown in groups.

Sawhorse Projection is of two types:

1. Staggered conformer : The atoms and groups attached to each backbone carbon fit in the voids around the groups on the adjacent carbon.



2. Eclipsed conformer : The groups and atoms on adjacent carbons are in line with each other.



CH, HI CH, CH,

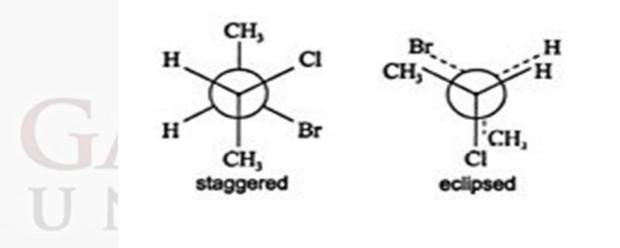
Name of the Faculty: Dr. Diwakar Chauhan

Course Code : BSCC2001

Course Name: Organic Chemistry I

Newman Projection

This type of projection is used mainly to show interaction leading to stress between atoms or groups in three-dimensional space due to steric crowding.

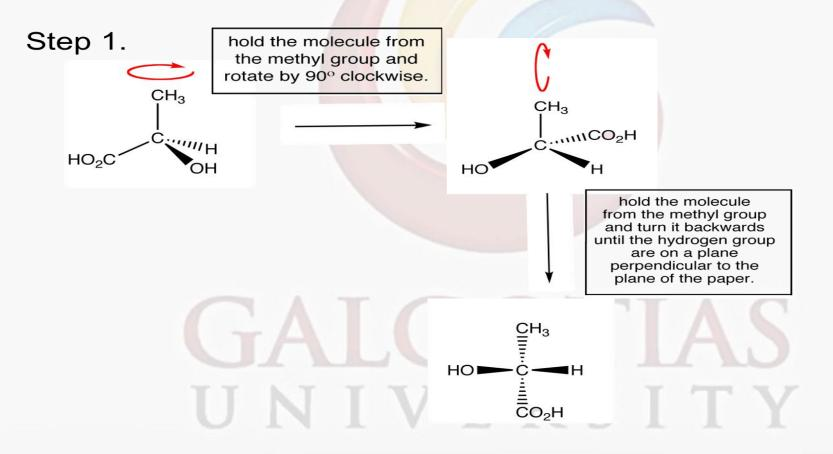


Name of the Faculty: Dr. Diwakar Chauhan

Course Code : BSCC2001

Course Name: Organic Chemistry I

Stereo formula To Fischer Projection



Name of the Faculty: Dr. Diwakar Chauhan

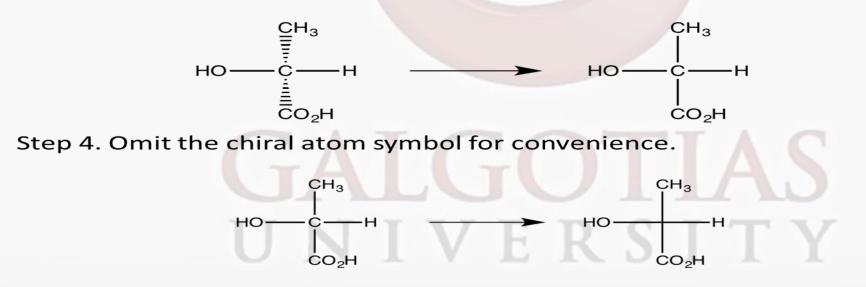
Course Code : BSCC2001

Course Name: Organic Chemistry I

Step 2. Push the two bonds coming out of the plane of the paper onto the plane of the paper.



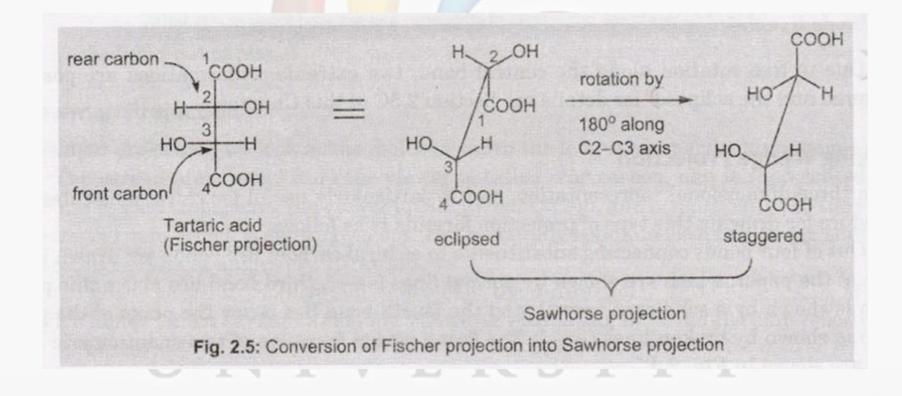
Step 3. Pull the two bonds going into the plane of the paper onto the plane of the paper.



Course Code : BSCC2001

Course Name: Organic Chemistry I

Fischer Projection To Sawhorse Projection

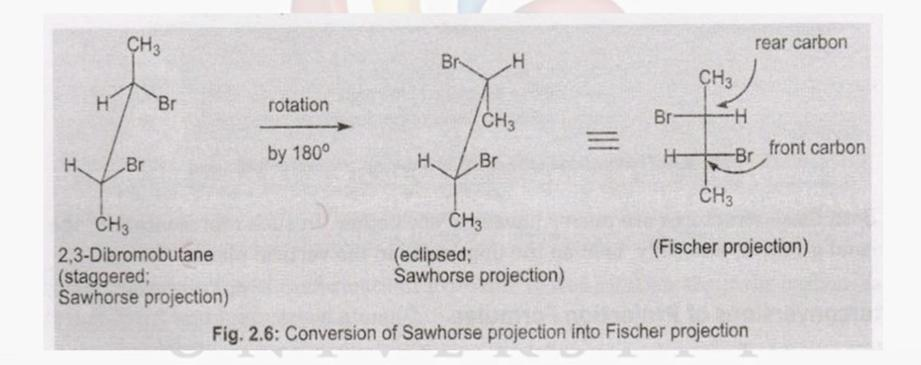


Name of the Faculty: Dr. Diwakar Chauhan

Course Code : BSCC2001

Course Name: Organic Chemistry I

Sawhorse Projection To Fischer Projection

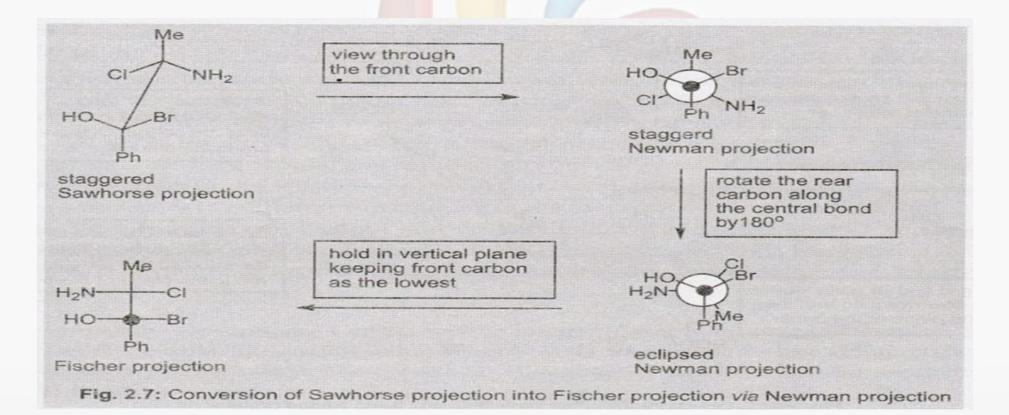


Name of the Faculty: Dr. Diwakar Chauhan

Course Code : BSCC2001

Course Name: Organic Chemistry I

Sawhorse Projection to Newman Projection And then Fischer Projection

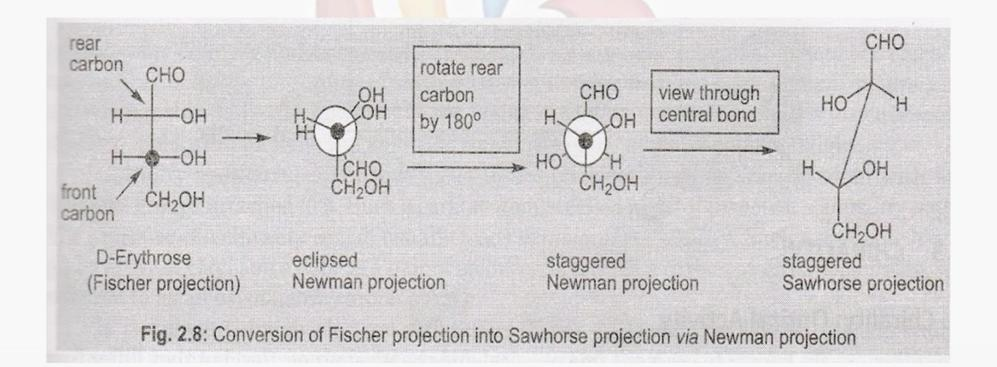


Name of the Faculty: Dr. Diwakar Chauhan

Course Code : BSCC2001

Course Name: Organic Chemistry I

Fischer Projection to Newman Projection and then Sawhorse Projection



Name of the Faculty: Dr. Diwakar Chauhan

Course Code : BSCC2001

Course Name: Organic Chemistry I

Thank you

GALGOTIAS UNIVERSITY

Name of the Faculty: Dr. Diwakar Chauhan