Course Code: BTEE2002 Course Name: Network Analysis and Synthesis

# UNIT 1 Graph Theory

GALGOTIAS UNIVERSITY

Course Code: BTEE2002 Course Name: Network Analysis and Synthesis

#### Contents

- 1. Graph of a Network definitions
- 2. Tree and co tree
- 3. Link, basic loop
- 4. Basic cut set
- 5. Incidence matrix
- 6. Cut set matrix
- 7. Tie set matrix
- 8. Duality
- 9. Loop and Nodal methods of analysis.

Course Code: BTEE2002 Course Name: Network Analysis and Synthesis

#### Properties of Tree:

- i) It contains all the nodes of the graph.
- ii) It contains (n<sub>t</sub>-1) branches. Where 'n<sub>t</sub>' is total number of nodes in the given graph.
- iii) There are no closed paths.

Total number of tree branches,  $n = (n_1-1)$ 

Where  $n_t$ = Total number of nodes

Total number of links, l = (b-n)

Where b = Total number of branches in the graph.

#### Degree of Node:

The number of branches attached to the node is degree of node.

Course Code: BTEE2002 Course Name: Network Analysis and Synthesis

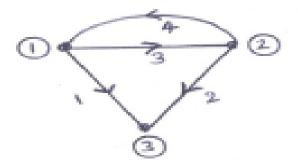
#### II. Complete Incidence Matrix (A<sub>a</sub>):

Incidence matrix gives us the information about the branches, which are joined to the nodes and the orientation of the branch, which may be towards a node or away from it.

Nodes of the graph form the rows and branches form the columns. If the branch is not connected to node, corresponding element in the matrix is given the value '0'. If a branch is joined, it has two possible orientations. If the orientation is away from the node, the corresponding matrix element is written as '+1'. If it is towards the node, the corresponding matrix element is written as '-1'.

Course Code: BTEE2002 Course Name: Network Analysis and Synthesis

Example: 1) Obtain complete incidence matrix for the graph shown



#### Solution:

A. =

	Branches			
Nodes	1	2	3	4
1	1	0	1	-1
2	0	1	-1	1
3	-1	-1	0	0

Course Code: BTEE2002 Course Name: Network Analysis and Synthesis

$$\mathbf{A_a} = \begin{bmatrix} 1 & 0 & 1 & -1 \\ 0 & 1 & -1 & 1 \\ -1 & -1 & 0 & 0 \end{bmatrix}$$

#### Properties of Incidence Matrix:

- Each column has only two non-zero elements and all other elements are zero.
- ii) If all the rows of 'Aa' are added, the sum will be a row whose elements equal zero.

If the graph has 'b' branches and ' $\mathbf{n}_t$ ' nodes, the complete incidence matrix is of the order ( $\mathbf{n}_t \times \mathbf{b}$ ).

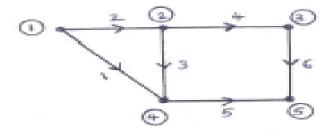
**Course Name: Network Analysis and Synthesis Course Code : BTEE2002** 

#### III. Reduced Incidence Matrix (A):

When one row is eliminated from the complete incidence matrix, the remaining matrix is called reduced incidence matrix

If the graph has 'b' branches and 'n<sub>t</sub>' nodes, the reduced incidence matrix is of the order (n<sub>t</sub>-1) x b.

#### Example: 2) Write the complete and reduced incidence matrix for the given graph shown



#### Solution:

Nodes Branches 6 0  $\mathbf{o}$  $\mathbf{z}$  $\mathbf{O}$  $\mathbf{o}$  $\mathbf{o}$  $\mathbf{o}$  $\mathbf{o}$ 3 0 -14 0  $\mathbf{o}$  $\mathbf{o}$  $\mathbf{o}$  $\mathbf{o}$ 

**Course Code: BTEE2002** 

**Course Name: Network Analysis and Synthesis** 

Complete Incidence Matrix, 
$$A_a = \begin{pmatrix} 1 & 1 & 0 & 0 & 0 & 0 \\ 0 & -1 & 1 & 1 & 0 & 0 \\ 0 & 0 & 0 & -1 & 0 & 1 \\ -1 & 0 & -1 & 0 & 1 & 0 \\ 0 & 0 & 0 & 0 & -1 & -1 \end{pmatrix}$$

Reduced Incidence Matrix, 
$$A = \begin{bmatrix} 1 & 1 & 0 & 0 & 0 & 0 \\ 0 & -1 & 1 & 1 & 0 & 0 \\ 0 & 0 & 0 & -1 & 0 & 1 \\ -1 & 0 & -1 & 0 & 1 & 0 \end{bmatrix}$$

Course Code: BTEE2002 Course Name: Network Analysis and Synthesis

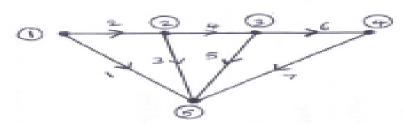
Example: 3) Draw the oriented graph of incidence matrix shown below

$$\mathbf{A} = \begin{bmatrix} 1 & 1 & 0 & 0 & 0 & 0 & 0 \\ 0 & -1 & 1 & 1 & 0 & 0 & 0 \\ 0 & 0 & 0 & -1 & 1 & 1 & 0 \\ 0 & 0 & 0 & 0 & 0 & -1 & 1 \end{bmatrix}$$

Solution: The given matrix is a reduced incidence matrix. Obtain the complete incidence matrix in order to draw the oriented graph.

$$\mathbf{A_a} = \begin{pmatrix} 1 & 1 & 0 & 0 & 0 & 0 & 0 \\ 0 & -1 & 1 & 1 & 0 & 0 & 0 \\ 0 & 0 & 0 & -1 & 1 & 1 & 0 \\ 0 & 0 & 0 & 0 & 0 & -1 & 1 \\ -1 & 0 & -1 & 0 & -1 & 0 & -1 \end{pmatrix}$$

Total number of nodes =  $n_t = 5$ Total number of branches = b = 7



Oriented Graph

Course Code: BTEE2002 Course Name: Network Analysis and Synthesis

#### References

- 1. M. E. Van Valkenburg, "Network Analysis", Prentice Hall, 2006.
- 2. D. Roy Choudhury, "Networks and Systems", New Age International Publications, 1998.
- 3. W. H. Hayt and J. E. Kemmerly, "Engineering Circuit Analysis", McGraw Hill Education, 2013.
- 4. C. K. Alexander and M. N. O. Sadiku, "Electric Circuits", McGraw Hill Education, 2004.
- 5. K. V. V. Murthy and M. S. Kamath, "Basic Circuit Analysis", Jaico Publishers, 1999. Syllabus
- 6. K.M. Soni, "Network Theory", S.K. Kataria Publication