AProject/Dissertation Review-ETE Report

on

LUNG CANCER PREDICTION USING ML

Submitted in partial fulfillment of

the requirement for the award of

thedegree of

B.Tech In Computer ScienceandEngineering



UnderThe Supervisionof

Ms.Indrakumari Designation Asst. Professor Submitted By

PRIYANSHU 19SCSE1010809

SCHOOL OF COMPUTING SCIENCE AND ENGINEERING DEPARTMENT OF COMPUTER SCIENCE AND ENGINEERING, GALGOTIAS UNIVERSITY, GREATER NOIDA INDIA MONTH, YEAR

CERTIFICATE

The Final Thesis/Project/ Dissertation Viva-Voce examination .

been held on_____and his/her work is recommended for the award of Btech in Computer Science and Engineering.

Signature of Examiner(s)

Signature of Supervisor(s)

Signature of Project Coordinator

Signature of Dean

Date: Place: Greater Noida

Acknowledgement

I/We hereby certify that the work which is being presented in the thesis/project/dissertation, entitled **"LUNG CANCER PREDICTION USING ML"** in partial fulfillment of the requirements for the award of the Btech in Computer Science and Engineering submitted in the School of Computing Science and Engineering of Galgotias University, Greater Noida, is an original work carried out during the period of month, Year to Month and Year, under the supervision of Name... Designation, Department of Computer Science and Engineering/Computer Application and Information and Science, of School of Computing Science and Engineering , Galgotias University, Greater Noida

The matter presented in the thesis/project/dissertation has not been submitted by me/us for the award of any other degree of this or any other places.

This is to certify that the above statement made by the candidates is correct to the best of myknowledge. Supervisor Name Ms. INDRAKUMARI

Designation Asst. Professor

- 0

ABSTRACT

Mechanical models of lung cancer have been suggested to assist doctors in controlling the accidental pulmonary arteries or screen detection. Such systems can reduce the variability in dividing nodules, improve decision-making and ultimately reduce the number of fine nodes that are unnecessarily tracked or operated. In this article, we provide an overview of the main methods of predicting the development of lung cancer so far and highlight some of its potential weaknesses. We discuss some of the challenges in developing and validating such strategies and point the way to clinical adoption. The detection of autoimmune disorders in CT scans is very important in many diagnostic and therapeutic programs. Because of the high value data on CT images and blurred boundaries, tumor classification and segmentation are extremely difficult The goal is to divide the tissue into three common categories, the most dangerous and the most dangerous. In MR images, the amount of data is too large to be manually interpreted and analyzed. Over the past few years, the diagnosis of lung cancer in CT has become an area for urgent research in the field of medical imaging systems. Accurate diagnosis of the location and location of lung cancer plays an important role in the diagnosis of lung cancer. The diagnostic method consists of four stages, preliminary processing of CT images, feature, extraction, and classification, features extracted based on DTCWT and PNN. In the last section, PNN used the Common and Unusual Distinctions. Cancer is considered to be a complex disease that includes many different types. Early diagnosis and prognosis for cancer type have become essential in cancer research, as it can facilitate clinical management of patients. The importance of classifying cancer patients into high or low risk groups has led many research groups, in the field of biomedical and bioinformatics, to learn about the use of machine learning (ML) techniques. Therefore, these therapies have been used as an indication of continued treatment for cancerous conditions. In addition, the ability of ML tools to detect important features in complex databases reveals their value. A variety of these methods, including Artificial Neural Networks (ANNs), Bayesian Networks (BNs), Support Vector Machines (SVMs) and Decision Trees (DTs) have been widely used in cancer research to develop predictable models, leading to effective performance. and. making the right decisions. Even if it appears that the use of ML methods may improve our understanding of cancer progression, the right level of validation is needed for these methods to be considered in daily clinical practice. In this work, we present a review of the latest ML techniques used to model cancer progression. The speculative models mentioned here are based on various ML surveillance strategies as well as different input features and data samples. Considering the growing trend in the use of ML methods in cancer research, we present here the latest literature that uses these techniques as а purpose to highlight cancer risk or patient outcomes.

DiagramsPage1.Data Flow Diagram112.Flow Chart123.Activity Diagram134.Use- Case Diagram14

TABLE OF CONTENTS

Title Abstract		Page No I
List of Table		II
List of Figures		III
		Ι
Chapter	Introduction	7
	1. Introduction	8
	2. Formulation of Problem	9
	2.1. Tool and Technology Used	
Chapter 2	2 Literature Survey	11-12
Chapter 3	8. Project Design	14-24
Chapter 4	Module Description	26-52
Chapter	5 Result	53.0
Chapter	6 Conclusion	54-55
Chapter	7 References	56-58

CHAPTER-1 (INTRODUCTION)

1. Introduction

Demonstration of a 20% reduction in lung cancer deaths in the USA National Lung Screening Trial (NLST) (1) and the subsequent US Centers for Medicare and Medicaid Services decision to provide Medicare coverage for lung cancer screening has opened the way for nationwide lung cancer screening in USA. This decision also underscores the important role of low-dose computed tomography (LDCT) in diagnosing lung cancer. However, one of the admitted evils of LDCT-based testing is its high level of inaccuracy. For example, the rate of direct test at NLST was about 27% in the first two rounds of the LDCT arm and 17% in the third year of testing. CT scans are considered good if they contain a nodule of at least 4 mm in its long axis or something suspicious. Of the three rounds, over 96% of these good screens were false and 72% had some form of diagnostic tracking. To address this issue, the American College of Radiologists (ACR) Lung Imaging Reporting and Data System (2) tool for standardized CTbased lung cancer screening has adopted a limit of <6 mm solid nodules in its phase. 2 where there is no additional diagnostic recommendation and the topic is also photographed in the annual examination. However, new nodules 4 mm or more are considered phase 3 and LDCT 6-month follow-up is recommended to note an increase in the risk of developing a fatal disease. The impact of Lung-RADS was analyzed in the retrospective analysis of NLST (3). Lung-RADS has been shown to reduce the unrealistic identification rate to 12.8% and 5.3% initially and interval imaging respectively with cost reduction sensitivity from 93.5% in NLST to 84.9% using Lung-RADS initially with 93.8% in NLST and 84.9% using Lung-RADS after baseline. However, while Lung-RADS reduces the total number of errors, the negative deception level of good screens, i.e., Lung-RADS 3 and higher, remains very high at 93% at the beginning and 89% behind the base; of the 3,591 Lung-RADS 3 screens and above, 3,343 were false views at first and of the 2,858 Lung-RADS 3 screens and above after the first base

2,543 were false views. Therefore, although the adoption of Lung-RADS may reduce the total number of benign nodules used within the experimental program, at a cost of sensitivity of less than 10%, there is still a large number of harmless nodules under investigation, and the task of isolating nodules remains a challenge.

CHAPTER-1(INTRODUCTION)

02 . Formulation of Problem

In the event of a lung infection in the first stage there is a difference in improving the diagnosis so lives can be protected and even reduce the risk of death per year. Spots - congestion in size between 2.9 and more than 30mm and may be an additional choice for their location, set, size, shape, pleural juxta attached to the lung parenchyma, strong, unstable, slightly stiff. Much of this can be seen in CT. To initially diagnose scars, CT is discontinued. LCST (ROUTES OF EXAMINATION GROUP MEMBERS.challenges and workload reduction methods identified as COMPUTER VISUAL i.e. CADe methods focus on the advancement of identified information [2] and sensitivity to hidden lesions in life. There are several other devices such as CADx that are used primarily to differentiate potential health problems.

CHAPTER-1(INTRODUCTION)

Tools and Technology Used

The tools and technology that we will use for the proposed system will be asfollows:-

- We will use python language for the proposed system of LUNG CANCER PREDICTION
- We will use the technology of machine learning for this proposed project.
- For this proposed project we would require the deep learning of machine learning algorithms.
- Mainly here supervised learning is used.
- Machine Learning modules analysis will be used to detect the different Lung Cancer Prediction.
- Machine Learning will also cope up with the ageing problem.

The first step in developing anything is to state the requirements. Thisapplies just as much to leading edge research as to simple programs and to personal programs, as well as to large team efforts. Being vague about your objective only postpones decisions to a later stage where changes are much more costly.

The problem statement should state what is to be done and not how it is to be done. It should be a statement of needs, not a proposal for a solution. A user manual for the desired system is a good problem statement. The requestor should indicate which features are mandatory and which are optional, to avoid overly constraining design decisions. The requestor should avoid describing system internals, as this restricts implementation flexibility. Performance specifications and protocols for interaction with external systems are legitimate requirements. Software engineering standards, such as modular construction, design for testability, and provision for future extensions, are also proper.

Many problems statements, from individuals, companies, and government agencies, mixture requirements with design decisions. There may sometimes be a compelling reason to require a particular computer or language; there is rarely justification to specify the use of a particular algorithm. The analyst must separate the true requirements from design and implementation decisions disguised as requirements. The analyst should challenge such pseudo requirements, as they restrict flexibility. There may be politics or organizational reasons for the pseurequirements, but at least the analyst should recognize that these externally imposed design decisions are not essential features of the problem domain.

A problem statement may have more or less detail. A requirement for a conventional product, such as a payroll program or a billing system, may have considerable detail. A requirement for a research effort in a new area may lack many details, but presumably the research has some objective, which should be clearly stated.

Most problem statements are ambiguous, incomplete, or even inconsistent. Some requirements are just plain wrong. Some requirements, although precisely stated, have unpleasant consequences on the system behavior or impose unreasonable implementation costs. Some requirements seem reasonable at first but do not work out as well as the request or thought. The problem statement is just a starting point for understanding the problem, not an immutable document. The purpose of the subsequent analysis is to fully understand the problem and its

implications. There is no reasons to expect that a problem statement prepared without a fully analysis will be correct.

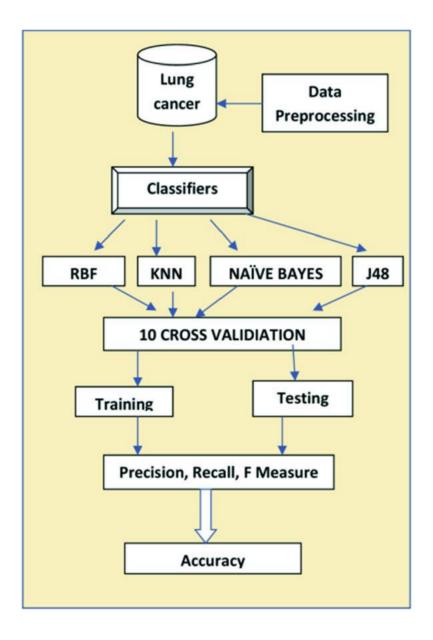
The analyst must work with the requestor to refine the requirements so they represent the requestor's true intent. This involves challenging the requirements and probing for missing information. The psychological, organizational, and political considerations of doing this are beyond the scope of this book, except for the following piece of advice: If you do exactly what the customer asked for, but the result does not meet the customer's real needs, youwill probably be blamed anyway.

CHAPTER-2 (Literature Survey/ ProjectDesign)

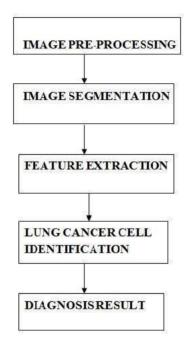
An in-depth study of the literature is described in Section 3. Section 4 deals with performance appraisal of models. Outcome metrics are included in Section 5. Future Development is divided into Section 7. Syed et al.In this work, the authors work on two types of features namely, benign vs Malignant. The proposed project attempted to automate the entire tumor detection process. The authors conducted experiments in two phases: Phase One: Identifying the most important features from CT Scan Images and mapping. Phase Two: Machine learning algorithms are used. Dash et al. [3] praised their work on the "Multi-Phase Structure of the Cell Cell Phase". In this work, the authors used High-Resolution Computed Tomography (HRCT) checks to detect lung cancer cells. The separator uses Discrete Wavelet Transform and Various Separator to get the first selection in the input image. From the inserted image, they extracted the functions and were assigned as inputs to the Semantic network Classifier and the Ignorant Bayes Classifier and later the Selection Combination was used leading to Accurate Selection. Günaydin et al.In this work, the authors worked on the development of lung cancer in both men and women, the authors used various dividers such as Principal Component Analysis, K-Nearest Neighbors, Support Vectors Machines, Naïve Bayes, Decision Tree, and Artificial Neural Network and various learning methods. machine to find confusing. Calculate accuracy, sensitivity, and precision using machine learning algorithms. Makaju et al. [8] proposed their work "Diagnosing Lung Cancer using CT Scan Imaging." In this work, the authors state that instead of working with various filters such as the Gabor Filter, the Median filter, and the Gaussian filter they use the Watershed Segmentation.

CHAPTER-3(PROJECT DESIGN):-

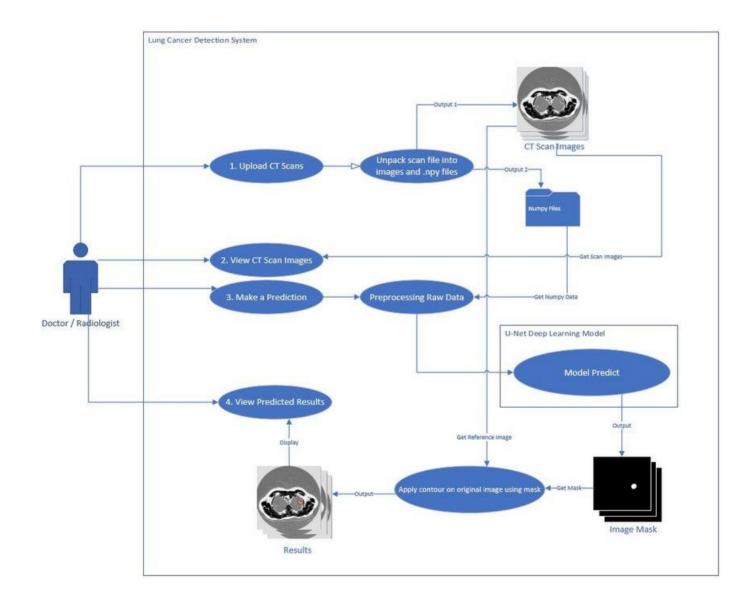
DATAFLOW DIAGRAM (FOR PROPOSED SYSTEM):-



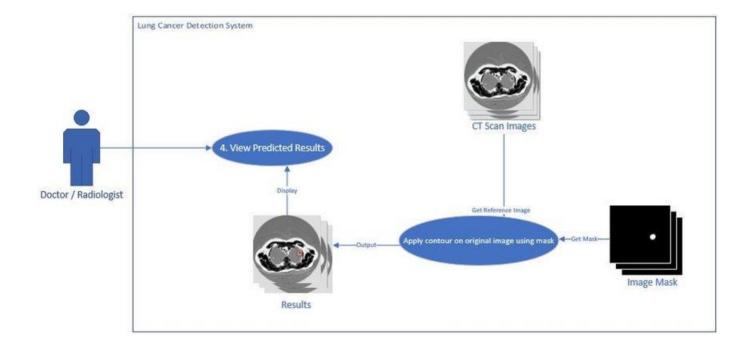
FLOWCHART (FOR PROPOSED SYSTEM):-



ACTIVITY DIAGRAM (FOR PROPOSED SYSTEM):-



USE CASE DIAGRAM (FOR PROPOSED SYSTEM):-



FEATURES OF LANGUAGE USED:-

Python is an interpreted high-level general-purpose programming language. Its design philosophy emphasizes code readability with its use of significant indentation. Its language constructs as well as its object-oriented approach aim to help programmers write clear, logicalcode for small and large-scale projects.^[31]

Python is dynamically-typed and garbage-collected. It supports multiple programming paradigms, including structured (particularly, procedural), object-oriented and functional programming. It is often described as a "batteries included" language due to its comprehensive standard library.^[32]

Guido van Rossum began working on Python in the late 1980s, as a successor to the ABC programming language, and first released it in 1991 as Python 0.9.0.^[33] Python 2.0 was released in 2000 and introduced new features, such as list comprehensions and a cycle- detecting garbage collection system (in addition to reference counting). Python 3.0 was released in 2008 and was a major revision of the language that is not completely backward-compatible. Python 2 was discontinued with version 2.7.18 in 2020.^[34]

Python consistently ranks as one of the most popular programming languages.

Python was conceived in the late 1980s^[39] by Guido van Rossum at Centrum Wiskunde & Informatica (CWI) in the Netherlands as a successor to the ABC programming language, whichwas inspired by SETL,^[40] capable of exception handling and interfacing with

the Amoeba operating system.^[11] Its implementation began in December 1989.^[41] Van Rossumshouldered sole responsibility for the project, as the lead developer, until 12 July 2018, when he announced his "permanent vacation" from his responsibilities as Python's "benevolent dictator for life", a title the Python community bestowed upon him to reflect his long-term commitment as the project's chief decision-maker.^[42] In January 2019, active Python core developers elected a five-member "Steering Council" to lead the project.^{[43][44]}

Python 2.0 was released on 16 October 2000, with many major new features, including a cycle-detecting garbage collector (in addition to reference counting) for memory management and support for Unicode.^[45]

Python 3.0 was released on 3 December 2008. It was a major revision of the language that isnot completely backward-compatible.^[46] Many of its major features were backported to

Python 2.6.x^[47] and 2.7.x version series. Releases of Python 3 include the 2to3utility, whichautomates the translation of Python 2 code to Python 3.^[48]

Python 2.7's end-of-life date was initially set at 2015 then postponed to 2020 out of concern that a large body of existing code could not easily be forward-ported to Python 3.^{[49][50]} No moresecurity patches or other improvements will be released for it.^{[51][52]} With Python 2's end-of-life, only Python 3.6.x^[53] and later are supported.

Python 3.9.2 and 3.8.8 were expedited^[54] as all versions of Python (including 2.7^[55]) had security issues, leading to possible remote code execution^[56] and web cache poisoning.^[57]

Design philosophy and features

Python is a multi-paradigm programming language. Object-oriented programming and structured programming are fully supported, and many of its features supportfunctional programming and aspect-oriented programming (including

by metaprogramming^[58] and metaobjects (magic methods)).^[59] Many other paradigms are supported via extensions, including design by contract^{[60][61]} and logic programming.^[62]

Python uses dynamic typing and a combination of reference counting and a cycle-detecting garbage collector for memory management.^[63] It also features dynamic name resolution (latebinding), which binds method and variable names during program execution.

Python's design offers some support for functional programming in the Lisp tradition. Ithas filter, mapandreduce functions; list comprehensions, dictionaries, sets, and generator expressions.^[64] The standard library has two modules (itertools and functools) that implement functional tools borrowed from Haskell and Standard ML.^[65]

The language's core philosophy is summarized in the document *The Zen of Python (PEP 20)*, which includes aphorisms such as:^[66]

- Beautiful is better than ugly.
- Explicit is better than implicit.
- Simple is better than complex.
- Complex is better than complicated.
- Readability counts.

Rather than having all of its functionality built into its core, Python was designed to be

highly extensible (with modules). This compact modularity has made it particularly popular as ameans of adding programmable interfaces to existing applications. Van Rossum's vision of a small core language with a large standard library and easily extensible interpreter stemmed from his frustrations with ABC, which espoused the opposite approach.^[39] It is often described as a "batteries included" language due to its comprehensive standard library.^[67]

Python strives for a simpler, less-cluttered syntax and grammar while giving developers a choice in their coding methodology. In contrast to Perl's "there is more than one way to do it" motto, Python embraces a "there should be one— and preferably only one —obvious way to doit" design philosophy.^[66] Alex Martelli, a Fellow at the Python Software Foundation and Python book author, writes that "To describe something as 'clever' is *not* considered a compliment in the Python culture."^[68]

Python's developers strive to avoid premature optimization, and reject patches to non-critical parts of the CPython reference implementation that would offer marginal increases in speed atthe cost of clarity.^[69] When speed is important, a Python programmer can move time-critical functions to extension modules written in languages such as C, or use PyPy, a just-in-time compiler. Cython is also available, which translates a Python script into C and makes direct C-level API calls into the Python interpreter.

Python's developers aim for the language to be fun to use. This is reflected in its name—a tribute to the British comedy group Monty Python^[70]—and in occasionally playful approaches totutorials and reference materials, such as examples that refer to spam and eggs (a reference toa Monty Python sketch) instead of the standard foo and bar.^{[71][72]}

A common neologism in the Python community is *pythonic*, which can have a wide range of meanings related to program style. To say that code is pythonic is to say that it uses Pythonidioms well, that it is natural or shows fluency in the language, that it conforms with Python'sminimalist philosophy and emphasis on readability. In contrast, code that is difficult to understand or reads like a rough transcription from another programming language is called *unpythonic*.^{[73][74]}

Users and admirers of Python, especially those considered knowledgeable or experienced, areoften referred to as *Pythonistas*.

Indentation

Python uses whitespace indentation, rather than curly brackets or keywords, to delimit blocks. An increase in indentation comes after certain statements; a decrease in indentation signifies the end of the current block.^[78] Thus, the program's visual structure accurately represents the program's semantic structure.^[79] This feature is sometimes termed the off-side rule, which some other languages share, but in most languages indentation does not have any semantic meaning. The recommended indent size is four spaces.^[80]

Statements and control flow

Python's statements include (among others):

- The assignment statement, using a single equals sign =.
- The ifstatement, which conditionally executes a block of code, alongwith else and elif(a contraction of else-if).
- The forstatement, which iterates over an iterable object, capturing each element to alocal variable for use by the attached block.
- The whilestatement, which executes a block of code as long as its condition is true.
- The trystatement, which allows exceptions raised in its attached code block to becaught and handled by exceptclauses; it also ensures that clean-up code in a finallyblock will always be run regardless of how the block exits.
- The raisestatement, used to raise a specified exception or re-raise a caughtexception.
- The classstatement, which executes a block of code and attaches its local namespaceto a class, for use in object-oriented programming.
- The defstatement, which defines a function or method.
- The with statement, which encloses a code block within a context manager (forexample, acquiring a lock before the block of code is run and releasing the lock afterwards, or opening a file and then closing it), allowing resource-acquisition-is-initialization (RAII)-like behavior and replaces a common try/finally idiom.^[81]
- The breakstatement, exits from a loop.
- The continuestatement, skips this iteration and continues with the next item.
- The del statement, removes a variable, which means the reference from the name to the value is deleted and trying to use that variable will cause an error. A deleted variablecan be reassigned.
- The passstatement, which serves as a NOP. It is syntactically needed to create anempty code block.
- The assertstatement, used during debugging to check for conditions that shouldapply.
- The yieldstatement, which returns a value from a generator function and yieldisalso an operator. This form is used to implement coroutines.
- The return statement, used to return a value from a function.
- The import statement, which is used to import modules whose functions or variables

can be used in the current program.

The assignment statement (=) operates by binding a name as a reference to a separate, dynamicallyallocated object. Variables may subsequently be rebound at any time to any object. In Python, a variable name is a generic reference holder and does not have a fixed datatype associated with it. However, at a given time, a variable will refer to *some* object, which will have a type. This is referred to as dynamic typing and is contrasted with statically-

typed programming languages, where each variable may only contain values of a certain type.

Python does not support tail call optimization or first-class continuations, and, according to Guido van Rossum, it never will.^{[82][83]} However, better support for coroutine-like functionality isprovided, by extending Python's generators.^[84] Before 2.5, generators were lazy iterators; information was passed unidirectionally out of the generator. From Python 2.5, it is possible to pass information back into a generator function, and from Python 3.3, the information can be passed through multiple stack levels.^[85]

Expressions

Some Python expressions are similar to those found in languages such as C and Java, whilesome are not:

- Addition, subtraction, and multiplication are the same, but the behavior of division differs. There are two types of divisions in Python. They are floor division (or integerdivision) // and floating-point/division.^[86] Python also uses the ** operator for exponentiation.
- From Python 3.5, the new @infix operator was introduced. It is intended to be used bylibraries such as NumPy for matrix multiplication.^{[87][88]}
- From Python 3.8, the syntax :=, called the 'walrus operator' was introduced. It assigns values to variables as part of a larger expression.^[89]
- In Python, == compares by value, versus Java, which compares numerics by value^[90] and objects by reference.^[91] (Value comparisons in Java on objects can be performed with the equals()method.) Python's isoperator may be used to compare object identities (comparison by reference). In Python, comparisons may be chained, forexample a <= b <= c.
- Python uses the words and, or, notfor its boolean operators rather than thesymbolic &&, ||, !used in Java and C.
- Python has a type of expression termed a *list comprehension* as well as a more general expression termed a *generator expression*.^[64]

- Anonymous functions are implemented using lambda expressions; however, these arelimited in that the body can only be one expression.
- Conditional expressions in Python are written as x if c else y^[92] (different in orderof operands from the c ? x : yoperator common to many other languages).
- Python makes a distinction between lists and tuples. Lists are written as [1, 2, 3], are mutable, and cannot be used as the keys of dictionaries (dictionary keys must be immutable in Python). Tuples are written as (1, 2, 3), are immutable and thus canbe used as the keys of dictionaries, provided all elements of the tuple are immutable.

The +operator can be used to concatenate two tuples, which does not directly modify their contents, but rather produces a new tuple containing the elements of both provided tuples. Thus, given the variable tinitially equal to (1, 2, 3),

executing t = t + (4, 5) first evaluates t + (4, 5), which

yields (1, 2, 3, 4, 5), which is then assigned back to t, thereby effectively "modifying the contents" of t, while conforming to the immutable nature of tuple objects.Parentheses are optional for tuples in unambiguous contexts.^[93]

• Python features *sequence unpacking* wherein multiple expressions, each evaluating to anything that can be assigned to (a variable, a writable property, etc.), are associated inan identical manner to that forming tuple literals and, as a whole, are put on the left- hand side of the equal sign in an assignment statement. The statement expects

an *iterable* object on the right-hand side of the equal sign that produces the same number of values as the provided writable expressions when iterated through and williterate through it, assigning each of the produced values to the corresponding expression on the left.^[94]

- Python has a "string format" operator %. This functions analogously to printf format strings in C, e.g. "spam=%s eggs=%d" % ("blah", 2) evaluates to "spam=blah eggs=2". In Python 3 and 2.6+, this was supplemented by the format() method of the str class, e.g. "spam={0} eggs={1}".format("blah", 2). Python 3.6 added"f-strings": blah = "blah"; eggs = 2; f'spam={blah} eggs={eggs}'.^[95]
- Strings in Python can be concatenated, by "adding" them (same operator as for adding integers and floats). E.g. "spam" + "eggs" returns "spameggs". Even if your stringscontain numbers, they are still added as strings rather than integers.

E.g. "2" + "2" returns "22".

- Python has various kinds of string literals:
 - Strings delimited by single or double quote marks. Unlike in Unix shells, Perl andPerlinfluenced languages, single quote marks and double quote marks function identically. Both kinds of string use the backslash (\) as an escape

character. String interpolation became available in Python 3.6 as "formatted string literals".^[95]

- Triple-quoted strings, which begin and end with a series of three single or doublequote marks. They may span multiple lines and function like here documents in shells, Perl and Ruby.
- Raw string varieties, denoted by prefixing the string literal with an r. Escape sequences are not interpreted; hence raw strings are useful where literal backslashes are common, such as regular expressions and Windows-style paths.Compare "@-quoting" in C#.
- Python has array index and array slicing expressions on lists, denoted
 as a[key], a[start:stop] or a[start:stop:step]. Indexes are zero-based, andnegative indexes are
 relative to the end. Slices take elements from the *start* index up to,but not including, the *stop*index. The third slice parameter, called *step* or *stride*, allows elements to be skipped and reversed.
 Slice indexes may be omitted, for

example a[:]returns a copy of the entire list. Each element of a slice is a shallow copy.

In Python, a distinction between expressions and statements is rigidly enforced, in contrast tolanguages such as Common Lisp, Scheme, or Ruby. This leads to duplicating some functionality. For example:

- List comprehensions vs. for-loops
- Conditional expressions vs. ifblocks
- The eval() vs. exec() built-in functions (in Python 2, exec is a statement); the former is for expressions, the latter is for statements.

Statements cannot be a part of an expression, so list and other comprehensions or lambda expressions, all being expressions, cannot contain statements. A particular case of this is that an assignment statement such as a = 1 cannot form part of the conditional expression of a conditional statement. This has the advantage of avoiding a classic C error of mistaking an assignment operator = for an equality operator == in conditions: **if** (c = 1) { ... } issyntactically valid (but probably unintended) C code but **if** c = 1: ... causes a syntax error in Python.

Methods

Methods on objects are functions attached to the object's class; the syntax instance.method(argument) is, for normal methods and functions, syntactic sugar Class.method(instance, argument). Python methods have an for self parameter to access instance data, in contrast to the implicit self (or this) in explicit

some other object-oriented programming languages (e.g., C++, Java, Objective-C, or Ruby). ^[96] Apart from this, Python also provides methods, often called *dunder methods* (due to their names beginning and ending with double-underscores), to allow user-defined classes to modify how they are handled by native operations such as length, comparison, in arithmetic operations, type conversion, and many more.^[97]

Typing:-

The standard type hierarchy in Python 3

Python uses duck typing and has typed objects but untyped variable names. Type constraints not checked at compile time; rather, operations on an object may fail, signifying that the given object is not of a suitable type. Despite being dynamically-typed, Python is strongly- typed, forbidding operations that are not well-defined (for example, adding a number to a string) rather than silently attempting to make sense of them.

Python allows programmers to define their own types using classes, which are most often usedfor object- oriented programming. New instances of classes are constructed by calling the class

(for

pamClass() or EggsClass()), and the classes are instances of example,^{type} (itself an instance of itself), allowing metaprogramming and reflection.

S the

metaclass

Before version 3.0, Python had two kinds of classes: *old-style* and *new-style*.^[98] The syntax ofboth styles is the same, the difference being whether the class object is inherited from, directly or indirectly (all new- style classes inherit from objectand are instances of type). In

versions of Python 2 from Python 2.2 onwards, both kinds of classes can be used. Oldstyleclasses were eliminated in Python 3.0.

The long-term plan is to support gradual typing^[99] and from Python 3.5, the syntax of the language allows specifying static types but they are not checked in the default implementation, CPython. An experimental optional static type checker named *mypy* supports compile-time type checking.

USES OF PYTHON:-

Python can serve as a scripting language for web applications, e.g., via mod_wsgi for

the Apache web server.^[185] With Web Server Gateway Interface, a standard API has evolved tofacilitate these applications. Web

frameworks like Django, Pylons, Pyramid, TurboGears, web2py, Tornado, Flask, Bottle and Zope support developers in the design and maintenance of complex applications. Pyjs and IronPython can be used to develop the client-side of Ajax-based

applications. SQLAlchemy can be used as a data mapper to a relational database. Twisted is aframework to program communications between computers, and is used (for example) by Dropbox.

Libraries such as NumPy, SciPy and Matplotlib allow the effective use of Python in scientific computing, [186][187] with specialized libraries such as Biopython and Astropy providing domain-specific functionality. SageMath is a computer algebra system with a notebook

interface programmable in Python: its library covers many aspects of mathematics, including algebra, combinatorics, numerical mathematics, number theory, and calculus.

[188] OpenCV has Python bindings with a rich set of features for computer vision and image processing.[189]

Python is commonly used in artificial intelligence projects and machine learning projects with the help of libraries like TensorFlow, Keras, Pytorch and Scikit-learn.[190][191][192][193] As a scripting language with modular architecture, simple syntax and rich text processing tools, Python is often used for natural language processing.[194]

Python can also be used to create games, with libraries such as Pygame, which can make 2Dgames.

Python has been successfully embedded in many software products as a scripting language, including in finite element method software such as Abaqus, 3D parametric modeler

like FreeCAD, 3D animation packages such as 3ds Max, Blender, Cinema

4D, Lightwave, Houdini, Maya, modo, MotionBuilder, Softimage, the visual effects

compositor Nuke, 2D imaging programs like GIMP,^[195] Inkscape, Scribus and Paint Shop Pro,

^[196] and musical notation programs like scorewriter and capella. GNU Debugger uses Pythonas a pretty printer to show complex structures such as C++ containers. Esri promotes Pythonas the best choice for writing scripts in ArcGIS.^[197] It has also been used in several video games,^{[198][199]} and has been adopted as first of the three available programming

languages in Google App Engine, the other two being Java and Go.^[200]

Many operating systems include Python as a standard component. It ships with most Linuxdistributions,^[201] AmigaOS 4 (using Python 2.7), FreeBSD (as a

package), NetBSD, OpenBSD (as a package) and macOS and can be used from the commandline (terminal). Many Linux distributions use installers written in Python: Ubuntu uses

the Ubiquity installer, while Red Hat Linux and Fedora use the Anaconda installer. GentooLinux uses Python in its package management system, Portage.

Python is used extensively in the information security industry, including in exploitdevelopment.^{[202][203]}

Most of the Sugar software for the One Laptop per Child XO, now developed at Sugar Labs, is written in Python.^[204] The Raspberry Pi single-board computer project has adopted Python as its main user-programming language.

LibreOffice includes Python, and intends to replace Java with Python. Its Python ScriptingProvider is a core feature^[205] since Version 4.0 from 7 February 2013.

FEATURES OF PYTHON:-

1. Easy to code:

Python is a high-level programming language. Python is very easy to learn the language ascompared to other languages like C, C#, Javascript, Java, etc. It is very easy to code in python language and anybody can learn python basics in a few hours or days. It is also a developer-friendly language.

2. Free and Open Source:

Python language is freely available at the official website and you can download it from the given download link below click on the **Download Python** keyword.

Since it is open-source, this means that source code is also available to the public. So youcan download it as, use it as well as share it.

3. Object-Oriented Language:

One of the key features of python is Object-Oriented programming. Python supports object-oriented language and concepts of classes, objects encapsulation, etc.

4. GUI Programming Support:

Graphical User interfaces can be made using a module such as PyQt5, PyQt4, wxPython, orTk in python.

PyQt5 is the most popular option for creating graphical apps with Python.

5. High-Level Language:

Python is a high-level language. When we write programs in python, we do not need to remember the system architecture, nor do we need to manage the memory.

6. Extensible feature:

Python is a Extensible language. We can write us some Python code into C or C++ language and also we can compile that code in C/C++ language.

7. Python is Portable language:

Python language is also a portable language. For example, if we have python code for windows and if we want to run this code on other platforms such as Linux, Unix, and Macthen we do not need to change it, we can run this code on any platform.

8. Python is Integrated language:

Python is also an Integrated language because we can easily integrated python with other languages like c, c++, etc.

9. Interpreted Language:

Python is an Interpreted Language because Python code is executed line by line at a time. likeother languages C, C++, Java, etc. there is no need to compile python code this makes it easier to debug our code. The source code of python is converted into an immediate form called bytecode.

10. Large Standard Library

Python has a large standard library which provides a rich set of module and functions so youdo not have to write your own code for every single thing. There are many libraries present inpython for such as regular expressions, unit-testing, web browsers, etc.

11. Dynamically Typed Language:

Python is a dynamically-typed language. That means the type (for example- int, double, long, etc.) for a variable is decided at run time not in advance because of this feature we don't needto specify the type of variable.

CHAPTER-4 (MODULES DESCRIPTION)

Well structured designs improve the maintainability of a system. A structured system is one that is developed from the top down and modular, that is, broken down into manageable components. In this project we modularized the system so that they have minimal effect on each other.

This application is designed into five independent modules which take care of different tasks efficiently.

- **1.** User Interface Module.
- 2. Admin Module.
- **3.** Client Module.
- 4. Database Operations Module.
- **5.** Splitting and Merging Module.
- **6.** Identify Module.

User Interface Module:

Actually every application has one user interface for accessing the entireapplication. In this application also we are providing one user interface for accessingthis application. The user interface designed completely based on the end users. It is friendly accessing to the users. This user interface has attractive look and feel. Technically I am using the swings in core java for preparing this user interface.

This document play a vital role in the development of life cycle (SDLC) as it describes the complete requirement of the system. It means for use by developers and will be the basic during testing phase. Any changes made to the requirements in the future will have to go through formal change approval process.

SPIRAL MODEL was defined by Barry Boehm in his 1988 article, "A spiral Model ofSoftware Development and Enhancement. This model was not the first model todiscuss iterative development, but it was the first model to explain why theiteration models.

As originally envisioned, the iterations were typically 6 months to 2 years long. Each phase starts with a design goal and ends with a client reviewing the progress thus far. Analysis and engineering efforts are applied at each phase of the project, with an eye toward the end goal of the project.

The steps for Spiral Model can be generalized as follows:

- The new system requirements are defined in as much details as possible. This usually involves interviewing a number of users representing all the external or internal users and other aspects of the existing system.
- A preliminary design is created for the new system.
- A first prototype of the new system is constructed from the preliminary design. This is usually a scaled-down system, and represents an approximation of the characteristics of the final product.
- A second prototype is evolved by a fourfold procedure:
 - 1. Evaluating the first prototype in terms of its strengths, weakness, andrisks.
 - 2. Defining the requirements of the second prototype.
 - 3. Planning an designing the second prototype.
 - 4. Constructing and testing the second prototype.

- At the customer option, the entire project can be aborted if the risk is deemed too great. Risk factors might involve development cost overruns, operating-cost miscalculation, or any other factor that could, in the customer's judgment, result in a less-than-satisfactory final product.
- The existing prototype is evaluated in the same manner as was the previous prototype, and if necessary, another prototype is developed from it according to the fourfold procedure outlined above.
- The preceding steps are iterated until the customer is satisfied that the refined prototype represents the final product desired.
- The final system is constructed, based on the refined prototype.
- The final system is thoroughly evaluated and tested. Routine maintenance carried on a continuing basis to prevent large scale failures and tominimize down time.

SDLC METHDOLOGIES:

This document play a vital role in the development of life cycle (SDLC) as it describes the complete requirement of the system. It means for use by developers and will be the basic during testing phase. Any changes made to the requirements in the future will have to go through formal change approval process.

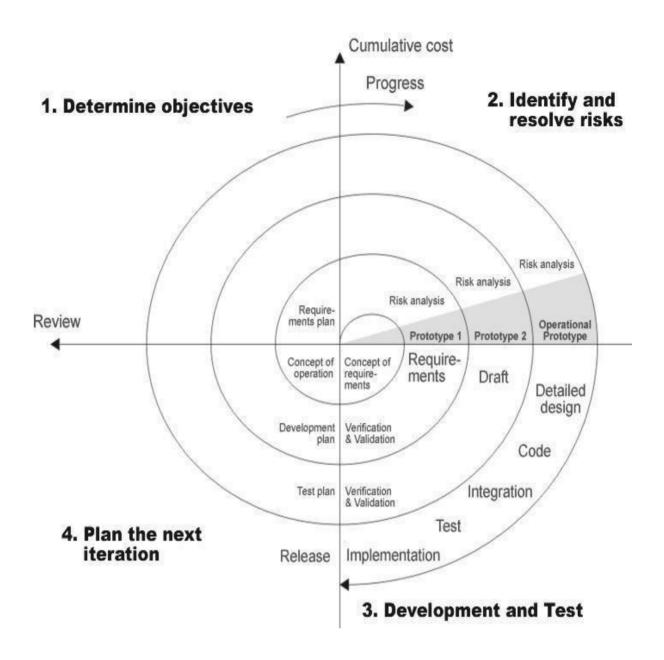
SPIRAL MODEL was defined by Barry Boehm in his 1988 article, "A spiral Model of Software Development and Enhancement. This model was not the first model to discuss iterative development, but it was the first model to explain why the iteration models.

As originally envisioned, the iterations were typically 6 months to 2 years long. Each phase starts with a design goal and ends with a client reviewing the progress thus far. Analysis and engineering efforts are applied at each phase of the project, with an eye toward the end goal of the project.

The steps for Spiral Model can be generalized as follows:

• The new system requirements are defined in as much details as possible. This usually involves interviewing a number of users representing all the external or internal users and other aspects of the existing system.

- A preliminary design is created for the new system.
- A first prototype of the new system is constructed from the preliminary design. This is usually a scaled-down system, and represents an approximation of the characteristics of the final product.
- A second prototype is evolved by a fourfold procedure:
 - 1. Evaluating the first prototype in terms of its strengths, weakness, and risks.
 - 2. Defining the requirements of the second prototype.
 - 3. Planning an designing the second prototype.
 - 4. Constructing and testing the second prototype.
- At the customer option, the entire project can be aborted if the risk is deemed too great. Risk factors might involve development cost overruns, operating-cost miscalculation, or any other factor that could, in the customer's judgment, result in a less-than-satisfactory final product.
- The existing prototype is evaluated in the same manner as was theprevious prototype, and if necessary, another prototype is developed fromit according to the fourfold procedure outlined above.
- The preceding steps are iterated until the customer is satisfied that the refined prototype represents the final product desired.
- The final system is constructed, based on the refined prototype.
- The final system is thoroughly evaluated and tested. Routine maintenance is carried on a continuing basis to prevent large scale failures and to minimize down time.



ADVANTAGES:

- Estimates(i.e. budget, schedule etc .) become more relistic as work progresses, because important issues discoved earlier .
- It is more able to cope with the changes that are software development generally entails.
- Software engineers can get their hands in and start woring on the core of a project earlier.

APPLICATION DEVELOPMENT

N-TIER APPLICATIONS

N-Tier Applications can easily implement the concepts of Distributed Application Design and Architecture. The N-Tier Applications provide strategic benefits to Enterprise Solutions. While 2-tier, client-server can help us create quick and easysolutions and may be used for Rapid Prototyping, they can easily become a maintenance and security night mare

The N-tier Applications provide specific advantages that are vital to the businesscontinuity of the enterprise. Typical features of a real life n-tier may include thefollowing:

- Security
- Availability and Scalability
- Manageability
- Easy Maintenance
- Data Abstraction

The above mentioned points are some of the key design goals of a successful n-tier application that intends to provide a good Business Solution.

DEFINITION

Simply stated, an n-tier application helps us distribute the overall functionality intovarious tiers or layers:

- Presentation Layer
- Business Rules Layer
- Data Access Layer
- Database/Data Store

Each layer can be developed independently of the other provided that it adheres to he standards and communicates with the other layers as per the specifications.

This is the one of the biggest advantages of the n-tier application. Each layer canpotentially treat the other layer as a 'Block-Box'.

In other words, each layer does not care how other layer processes the data aslong as it sends the right data in a correct format.

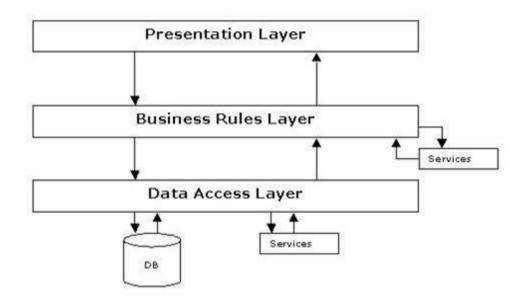


Fig 1.1-N-Tier Architecture 1 THE PRESENTATION LAYER

Also called as the client layer comprises of components that are dedicated topresenting the data to the user. For example: Windows/Web Forms and buttons, edit boxes, Text boxes, labels, grids, etc.

2 THE BUSINESS RULES LAYER

This layer encapsulates the Business rules or the business logic of the encapsulations. To have a separate layer for business logic is of a great advantage. This is because any changes in Business Rules can be easily handled in this layer. As long as the interface between the layers remains thesame, any changes to the functionality/processing logic in this layer can be made without impacting the others. A lot of client-server apps failed to implement successfully as changing the business logic was a painful process.

3 THE DATA ACCESS LAYER

This layer comprises of components that help in accessing the Database. If used in the right way, this layer provides a level of abstraction for the database structures. Simply put changes made to the database, tables, etc do not affect the rest of the application because of the Data Access layer. The different application layers send the data requests to this layer and receive the response from this layer.

4 THE DATABASE LAYER

This layer comprises of the Database Components such as DB Files, Tables, Views, etc. The Actual database could be created using SQL Server, Oracle, Flat files, etc. In an n-tier application, the entire application can be implemented in such away that it is independent of the actual Database. For instance, you could change the Database Location with minimal changes to Data Access Layer. The rest of the Application should remain unaffected.

MACHINE LEARNING:-

Machine learning (ML) is the study of computer algorithms that can improve automatically through experience and by the use of data.^[1] It is seen as a part of artificial intelligence.

Machine learning algorithms build a model based on sample data, known as training data, in order to make predictions or decisions without being explicitly programmed to do so.^[2] Machine

learning algorithms are used in a wide variety of applications, such as in medicine, email filtering, speech recognition, and computer vision, where it is difficult or unfeasible to developconventional algorithms to perform the needed tasks.^[3]

A subset of machine learning is closely related to computational statistics, which focuses on making predictions using computers; but not all machine learning is statistical learning. The study of mathematical optimization delivers methods, theory and application domains to the field of machine learning. Data mining is a related field of study, focusing on exploratory dataanalysis through unsupervised learning.^{[5][6]} Some implementations of machine learning use data and neural networks in a way that mimics the working of a biological brain.^{[7][8]} In its application across business problems, machine learning is also referred to as predictive analytics.

Learning algorithms work on the basis that strategies, algorithms, and inferences that workedwell in the past are likely to continue working well in the future. These inferences can be obvious, such as "since the sun rose every morning for the last 10,000 days, it will probably rise tomorrow morning as well". They can be nuanced, such as "X% of families have geographically separate species with color variants, so there is a Y% chance that undiscovered black swans exist".^[9]

Machine learning programs can perform tasks without being explicitly programmed to do so. It involves computers learning from data provided so that they carry out certain tasks. For simpletasks assigned to computers, it is possible to program algorithms telling the machine how to execute all steps required to solve the problem at hand; on the computer's part, no learning is needed. For more advanced tasks, it can be challenging for a human to manually create the needed algorithms. In practice, it can turn out to be more effective to help the machine developits own algorithm, rather than having human programmers specify every needed step.[10]

The discipline of machine learning employs various approaches to teach computers to accomplish tasks where no fully satisfactory algorithm is available. In cases where vast numbers of potential answers exist, one approach is to label some of the correct answers as valid. This can then be used as training data for the computer to improve the algorithm(s) it uses to determine correct answers. For example, to train a system for the task of digital character recognition, the MNIST dataset of handwritten digits has often been used.[10]

Association rules

Association rule learning is a rule-based machine learning method for discovering relationshipsbetween variables in large databases. It is intended to identify strong rules discovered in databases using some measure of "interestingness".[60]

Rule-based machine learning is a general term for any machine learning method that identifies, learns, or evolves "rules" to store, manipulate or apply knowledge. The defining characteristic of a rule-based machine learning algorithm is the identification and utilization of a set of relational rules that collectively represent the knowledge captured by the system. This is in contrast to other machine learning algorithms that commonly identify a singular model that can be universally applied to any instance in order to make a prediction.^[61] Rule-based machine learning approaches include learning classifier systems, association rule learning, and artificial immune systems.

Based on the concept of strong rules, Rakesh Agrawal, Tomasz Imieliński and Arun Swami introduced association rules for discovering regularities between products in large-scale transaction data recorded by point-of-sale (POS) systems in supermarkets.^[62] For example, therule found in the sales data of a supermarket would indicate that if a customer buys onions and potatoes together, they are likely to also buy hamburger meat. Such information can be used as the basis for decisions about marketing activities such as promotional pricing or product placements. In addition to market basket analysis, associationrules are employed today in application areas including Web usage mining, intrusion detection, continuous production, and bioinformatics. In contrast with sequence mining, association rule learning typically does not consider the order of items either within a transaction or across transactions. Learning classifier systems (LCS) are a family of rule-based machine learning algorithms that combine a discovery component, typically a genetic algorithm, with a learning component, performing either supervised learning, reinforcement learning, or unsupervised learning. They seek to identify a set of context-dependent rules that collectively store and apply knowledge in a piecewise manner in order to make predictions.^[63]

Inductive logic programming (ILP) is an approach to rule-learning using logic programming as auniform representation for input examples, background knowledge, and hypotheses. Given an encoding of the known background knowledge and a set of examples represented as a logical database of facts, an ILP system will derive a hypothesized logic program that entails all positive and no negative examples. Inductive programming is a related field that considers any kind of programming language for representing hypotheses (and not only logic programming), such as functional programs.

Inductive logic programming is particularly useful in bioinformatics and natural language processing. Gordon Plotkin and Ehud Shapiro laid the initial theoretical foundation for inductive machine learning in a logical setting.^{[64][65][66]} Shapiro built their first implementation (Model Inference System) in 1981: a Prolog program that inductively inferred logic programs from positive and negative examples.^[67] The term *inductive* here refers to philosophical induction, suggesting a theory to explain observed facts, rather than mathematical induction, proving a property for all members of a well-ordered set.

Models

Performing machine learning involves creating a model, which is trained on some training dataand then can process additional data to make predictions. Various types of models have been used and researched for machine learning systems.

Artificial neural networks

An artificial neural network is an interconnected group of nodes, akin to the vast network

of neurons in a brain. Here, each circular node represents an artificial neuron and an

Artificial neural networks (ANNs), or connectionist systems, are computing systems vaguely inspired by the biological neural networks that constitute animal brains. Such systems "learn" to

perform tasks by considering examples, generally without being programmed with any task-specific rules.

An ANN is a model based on a collection of connected units or nodes called "artificial neurons", which loosely model the neurons in a biological brain. Each connection, like the synapses in a biological brain, can transmit information, a "signal", from one artificial neuron to another. An artificial neuron that receives a signal can process it and then signal additional artificial neuronsconnected to it. In common ANN implementations, the signal at a connection between artificial neurons is a real number, and the output of each artificial neuron is computed by some non-linear function of the sum of its inputs. The connections between artificial neurons are called "edges". Artificial neurons and edges typically have a weight that adjusts as learning proceeds. The weight increases or decreases the strength of the signal at a connection. Artificial neurons may have a threshold such that the signal is only sent if the aggregate signal crosses that threshold. Typically, artificial neurons are aggregated into layers. Different layers may perform different kinds of transformations on their inputs. Signals travel from the first layer (the input layer) to the last layer (the output layer), possibly after traversing the layers multiple times.

The original goal of the ANN approach was to solve problems in the same way that a humanbrain would. However, over time, attention moved to performing specific tasks, leading to deviations from biology. Artificial neural networks have been used on a variety of tasks, including computer vision, speech recognition, machine translation, social

network filtering, playing board and video games and medical diagnosis.

Deep learning consists of multiple hidden layers in an artificial neural network. This approachtries to model the way the human brain processes light and sound into vision and hearing.

Some successful applications of deep learning are computer vision and speech recognition.^[68]

Decision trees[

Decision tree learning uses a decision tree as a predictive model to go from observations aboutan item (represented in the branches) to conclusions about the item's target value (represented in the leaves). It is one of the predictive modeling approaches used in statistics, data mining, and machine learning. Tree models where the target variable can take a discrete set of values are called classification trees; in these tree structures, leaves represent class labels and branches represent conjunctions of features that lead to those class labels. Decision trees where the target variable can take continuous values (typically real numbers) are called regression trees. In decision analysis, a decision tree can be used to visually and explicitly represent decisions and decision making. In data mining, a decision tree describes data, but the resulting classification tree can be an input for decision making

Support-vector machines

Support-vector machines (SVMs), also known as support-vector networks, are a set of related supervised learning methods used for classification and regression. Given a set of training examples, each marked as belonging to one of two categories, an SVM training algorithm builds a model that predicts whether a new example falls into one category or theother.^[69] An SVM training algorithm is a non-probabilistic, binary, linear classifier, although methods such as Platt scaling exist to use SVM in a probabilistic classification setting. In addition to performing linear classification, SVMs can efficiently perform a non-linear classification using what is called the kernel trick, implicitly mapping their inputs into high- dimensional feature spaces.

Illustration of linear regression on a data set.

Regression analysis

Regression analysis encompasses a large variety of statistical methods to estimate the relationship between input variables and their associated features. Its most common form is linear regression, where a single line is drawn to best fit the given data according to a mathematical criterion such as ordinary least squares. The latter is often extended

by regularization (mathematics) methods to mitigate overfitting and bias, as in ridge regression. When dealing with non-linear problems, go-to models include polynomial regression (for example, used for trendline fitting in Microsoft Excel^[70]), logistic regression (often used

in statistical classification) or even kernel regression, which introduces non-linearity by taking advantage of the kernel trick to implicitly map input variables to higherdimensional space.

Bayesian networks

A simple Bayesian network. Rain influences whether the sprinkler is activated, and both rain and the sprinkler influence whether the grass is wet.

A Bayesian network, belief network, or directed acyclic graphical model is a probabilistic graphical model that represents a set of random variables and their conditional independence with a directed acyclic graph (DAG). For example, a Bayesian network could represent the probabilistic relationships between diseases and symptoms. Given symptoms, the network can be used to compute the probabilities of the presence of various diseases.

Efficient algorithms exist that perform inference and learning. Bayesian networks that model sequences of variables, like speech signals or protein sequences, are called dynamic Bayesiannetworks. Generalizations of Bayesian networks that can represent and solve decision problems under uncertainty are called influence diagrams.

Genetic algorithms

A genetic algorithm (GA) is a search algorithm and heuristic technique that mimics the processof natural selection, using methods such as mutation and crossover to generate new genotypes in the hope of finding good solutions to a given problem. In machine learning, genetic algorithms were used in the 1980s and 1990s.[71][72] Conversely, machine learning techniques have been used to improve the performance of genetic and evolutionary algorithms.

Training models

Usually, machine learning models require a lot of data in order for them to perform well. Usually, when training a machine learning model, one needs to collect a large, representative sample of data from a training set. Data from the training set can be as varied as a corpus of text, a collection of images, and data collected from individual users of a service. Overfitting issomething to watch out for when training a machine learning model. Trained models derived from biased data can result in skewed or undesired predictions. Algorithmic bias is a potential result from data not fully prepared for training.

Artificial intelligence

Part of machine learning as subfield of AI or part of AI as subfield of machine learning^[22]

As a scientific endeavor, machine learning grew out of the quest for artificial intelligence. In theearly days of AI as an academic discipline, some researchers were interested in having machines learn from data. They attempted to approach the problem with various symbolic methods, as well as what was then termed "neural networks"; these were mostly perceptrons and other models that were later found to be reinventions of

the generalized linear models of statistics.^[23] Probabilistic reasoning was also employed, especially in automated medical diagnosis.^[24]: 488

However, an increasing emphasis on the logical, knowledge-based approach caused a rift between AI and machine learning. Probabilistic systems were plagued by theoretical and practical problems of data acquisition and representation.^{[24]: 488} By 1980, expert systems had come to dominate AI, and statistics was out of favor.^[25] Work on symbolic/knowledge-based learning did continue within AI, leading to inductive logic programming, but the more statisticalline of research was now outside the field of AI proper, in pattern recognition and information retrieval.^{[24]: 708–710, 755} Neural networks research had been abandoned by AI and computer science around the same time. This line, too, was continued outside the AI/CS field, as "connectionism", by researchers from other disciplines

including Hopfield, Rumelhart and Hinton. Their main success came in the mid-1980s with thereinvention of backpropagation.[24]: 25

Machine learning (ML), reorganized as a separate field, started to flourish in the 1990s. The field changed its goal from achieving artificial intelligence to tackling solvable problems of a practical nature. It shifted focus away from the symbolic approaches it had inherited from AI,and toward methods and models borrowed from statistics and probability theory.^[25]

The difference between ML and AI is frequently misunderstood. ML learns and predicts based on passive observations, whereas AI implies an agent interacting with the environment to learnand take actions that maximize its chance of successfully achieving its goals.[26]

As of 2020, many sources continue to assert that ML remains a subfield of AI. Others have the view that not all ML is part of AI, but only an 'intelligent subset' of ML should be considered AI.

USE OF SUPERVISED MACHINE LEARNING ALGORITHMS:-

Supervised learning is the types of machine learning in which machines are trained using well "labelled" training data, and on basis of that data, machines predict the output. The labelleddata means some input data is already tagged with the correct output.

In supervised learning, the training data provided to the machines work as the supervisor that teaches the machines to predict the output correctly. It applies the same concept as a student learns in the supervision of the teacher.

Supervised learning is a process of providing input data as well as correct output data to the machine learning model. The aim of a supervised learning algorithm is to **find a mapping function to map the input variable**(**x**) with the output variable(**y**).

In the real-world, supervised learning can be used for **Risk Assessment**, **Image classification**, **Fraud Detection**, **spam filtering**, etc.

Supervised learning algorithms build a mathematical model of a set of data that contains both the inputs and the desired outputs.^[34] The data is known as training data, and consists of a set of training examples. Each training example has one or more inputs and the desired output, also known as a supervisory signal. In the mathematical model, each training example is represented by an array or vector, sometimes called a feature vector, and the training data is represented by a matrix. Through iterative optimization of an objective function, supervised learning algorithms learn a function that can be used to predict the output associated with new inputs.^[35] An optimal function will allow the algorithm to correctly determine the output for inputsthat were not a part of the training data. An algorithm that improves the accuracy of its outputs or predictions over time is said to have learned to perform that task.^[18]

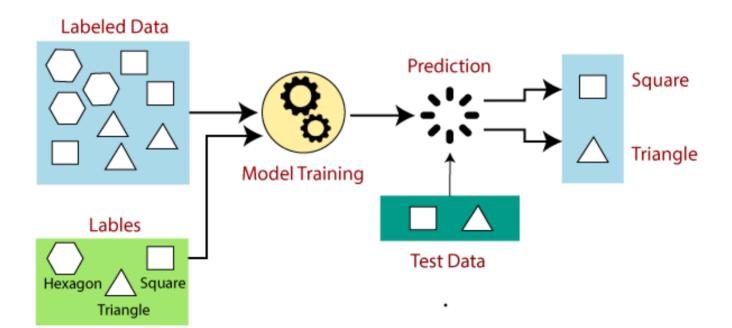
Types of supervised learning algorithms include active learning, classification and regression.

^[26] Classification algorithms are used when the outputs are restricted to a limited set of values, and regression algorithms are used when the outputs may have any numerical value within a range. As an example, for a classification algorithm that filters emails, the input would be an incoming email, and the output would be the name of the folder in which to file the email.

Similarity learning is an area of supervised machine learning closely related to regression and classification, but the goal is to learn from examples using a similarity function that measures how similar or related two objects are. It has applications in ranking, recommendation systems, visual identity tracking, face verification, and speaker verification.

How Supervised Learning Works?

In supervised learning, models are trained using labelled dataset, where the model learnsabout each type of data. Once the training process is completed, the model is tested on the basis of test data (a subset of the training set), and then it predicts the output.

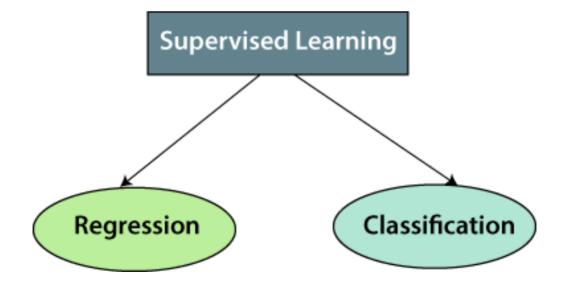


Steps Involved in Supervised Learning:

- First Determine the type of training dataset
- Collect/Gather the labelled training data.
- Split the training dataset into training **dataset**, test dataset, and validation dataset.
- Determine the input features of the training dataset, which should have enough knowledge so that the model can accurately predict the output.
- Determine the suitable algorithm for the model, such as support vector machine, decision tree,etc.
- Execute the algorithm on the training dataset. Sometimes we need validation sets as the controlparameters, which are the subset of training datasets.
- Evaluate the accuracy of the model by providing the test set. If the model predicts the correctoutput, which means our model is accurate.

Types of supervised Machine learning Algorithms:

Supervised learning can be further divided into two types of problems:



1.Regression

Regression algorithms are used if there is a relationship between the input variable and the output variable. It is used for the prediction of continuous variables, such as Weather forecasting, Market Trends, etc. Below are some popular Regression algorithms which come under supervised learning:

Linear Regression

- Regression Trees
- Non-Linear Regression
- Bayesian Linear Regression
- Polynomial Regression

2. Classification

Classification algorithms are used when the output variable is categorical, which means there are two classes such as Yes-No, Male-Female, True-false, etc.

Spam Filtering,

- Random Forest
- Decision Trees
- Logistic Regression
- Support vector Machines

Advantages of Supervised learning:

- With the help of supervised learning, the model can predict the output on the basis of prior experiences.
- In supervised learning, we can have an exact idea about the classes of objects.
- Supervised learning model helps us to solve various real-world problems such as frauddetection, spam filtering, etc.

Disadvantages of supervised learning:

- Supervised learning models are not suitable for handling the complex tasks.
- Supervised learning cannot predict the correct output if the test data is different from thetraining dataset.
- Training required lots of computation times.
- In supervised learning, we need enough knowledge about the classes of object.

CHAPTER-5 (RESULT)

The performance metrics of various machine learning algorithms, taking into account the standard deviation, ROC, AUC, Accuracy, Sensitivity and Specified parameters. After extensive research we have come to the conclusion that all class dividers are close to 100% accuracy. For all the class dividers it worked very well. In Table 3 we have listed in the table the various parameters to determine the efficiency of the intermediate image algorithms from the formal library test. Also, Figures 11 and 12 project the performance metrics for various machine algorithms and their functionality. We have provided a brief overview of the main methods used to differentiate tumors and predict lung cancer from CT imaging data. In our experience, given enough training data, the current state of affairs is achieved through the use of CNN-trained Deep Learning which achieves phase performance in the lower 90s AUC low point. When evaluating system performance, it is important to note the limitations or alternatives of the training and validation of the data used, i.e., smokers or non-smokers, or patients with a current or previous history of implantation. Given the acceptable level of performance, the next step is to evaluate such CADx programs in a clinical setting but before doing so, we must first explain how the effect of CADx should be applied to clinical decisions. Who should use such a system and how should it be included in their decisions? Should the algorithm produce a complete risk of disease and how should this be expressed; should be included in clinical opinion and how much weight doctors or patients should borrow.

CHAPTER-6 (CONCLUSION)

This paper summarizes extensive research into various machine learning algorithms to differentiate the risk of developing lung cancer. After a systematic review of the literature on various research topics, it was found that the classification of malignant and malignant tumor was not accurately predicted. In particular we have identified three gaps in comprehensive literature research. In, that the first is, the accuracy of the various categories mentioned in the article was not satisfactory. Second, novel techniques should be used in medical imaging especially Dicom imaging (Digital Imaging and Communications in Medicine) and MRI (Magnetic Resonance Imaging) to reduce noise. Third, previous machine learning algorithms such as SVM (Support Vector Machine), Naive Bayes, Closest Neighbors, Decision Trees, used to take immature photos on account of which we would miss a few hidden patterns. Finally, working with medical informatics a small minute error can lead to erroneous results, so a suitable separator with advanced algorithmic methods should be used for better accuracy. Extensive research should be done in the field of cancer studies. Therefore, we can reduce the cause of death from cancer. Back Propagation Network separators have been found to be less accurate results. In order to obtain more accurate values than based on a single predictor of endangered and endangered plants it would be advisable to use a combination method with the Extensive Deep Neural Network to obtain the most effective result. A brand new attempt to evaluate all aspects of the business and how it relates to patient life, especially in the case of long-term caregivers, may be crucial to a more accurate understanding and predicting performance measurement of a less monitored machine learning machine. Because of the overall poor performance in the long survival periods, splitting the problem into survivors under 35 weeks and over 35 weeks may result in improved designs, which include the best class dividers in the critical short-term. for survival. Focusing too much on the survivors can help to make clear clinical arguments that improved predictions of these people are more important than people living longer. An examination of the scientific moments of major breakthroughs related to attention of all kinds may help to focus on the issue of distinction and to acknowledge a topic that is easy to predict. Absolute bad accuracy in high resistance time means that the collected variables may not be enough to anticipate the long speech endurance. Extra work can look at unit deviation skills other than those tested in this particular study and different age sets.

CHAPTER-7 (REFERENCES)

- Francis Galton, "Personal identification and description," In Nature, pp. 173-177, June 21, 1888.
- 2. W. Zaho, "Robust image based 3D face recognition," Ph.D. Thesis, Maryland University, 1999.
- 3. R. Chellappa, C.L. Wilson and C. Sirohey, "Humain and machine recognition of faces: A survey," Proc. IEEE, vol. 83, no. 5, pp. 705-740, may1995.
- 4. T. Fromherz, P. Stucki, M. Bichsel, "A survey of face recognition," MML Technical Report, No 97.01, Dept. of Computer Science, University of Zurich, Zurich, 1997.
- 5. T. Riklin-Raviv and A. Shashua, "The Quotient image: Class based recognition and synthesis under varying illumination conditions," In CVPR,P. II: pp. 566-571,1999.
- 6. G.j. Edwards, T.f. Cootes and C.J. Taylor, "Face recognition using active appearance models," In ECCV, 1998.
- 7. T. Sim, R. Sukthankar, M. Mullin and S. Baluja, "Memory-based face recognition for vistor identification," In AFGR, 2000.
- T. Sim and T. Kanade, "Combing models and exemplars for face recognition: An illuminating example," In Proceeding Of Workshop on Models Versus Exemplars in Computer Vision, CUPR 2001.
- 9. L. Sirovitch and M. Kirby, "Low-dimensional procedure for the characterization of human faces," Journal of the Optical Society of America A, vol. 2, pp. 519-524, 1987.
- M. Turk and A. Pentland "Face recognition using eigenfaces," In Proc. IEEE Conference on Computer Vision and Pattern Recognition, pp.586- 591, 1991.
- P. Belhumeur, P. Hespanha, and D. Kriegman, "Eigenfaces vs fisherfaces: Recognition using class specific linear projection," IEEE Transactions on Pattern Analysis and MachineIntelligence, vol. 19, no. 7, pp. 711-720, 1997.
- M. Fleming and G. Cottrell, "Categorization of faces using unsupervised feature extraction," In Proc. IEEE IJCNN International Joint Conference on Neural Networks, pp. 65-70, 1990.
- B. Moghaddam, W. Wahid, and A. Pentland, "Beyond eigenfaces: Probabilistic matching for face recognition," In Proc. IEEE International Conference on Automatic Face andGesture Recognition, pp. 30-35,1998. Malay K. Kundu; Sushmita Mitra; Debasis

- Mazumdar; Sankar K. Pal, eds. (2012). Perception and Machine Intelligence: First Indo-Japan Conference, PerMIn 2012, Kolkata, India, January 12–13, 2011, Proceedings. Springer Science & Business Media. p. 29. ISBN 9783642273865.
- Wechsler, Harry (2009). Malay K. Kundu; Sushmita Mitra (eds.). Reliable Face Recognition Methods: System Design, Implementation and Evaluation. Springer Science & Business Media. pp. 11–12. ISBN 9780387384641
- Jun Wang; Laiwan Chan; DeLiang Wang, eds. (2012). Neural Information Processing: 13th International Conference, ICONIP 2006, Hong Kong, China, October 3-6, 2006, Proceedings, Part II. Springer Science & Business Media. p. 198. ISBN 9783540464822.
- Wechsler, Harry (2009). Reliable Face Recognition Methods: System Design, Implementation and Evaluation. Springer Science & Business Media. p. 12. ISBN 9780387384641.
- Wechsler, Harry (2009). Malay K. Kundu; Sushmita Mitra (eds.). Reliable Face Recognition Methods: System Design, Implementation and Evaluation. Springer Science & Business Media. p. 12. ISBN 9780387384641.
- Malay K. Kundu; Sushmita Mitra; Debasis Mazumdar; Sankar K. Pal, eds. (2012). Perception and Machine Intelligence: First Indo-Japan Conference, PerMIn 2012, Kolkata, India, January 12–13, 2011, Proceedings. Springer Science & Business Media.p. 29. ISBN 9783642273865.
- 20. <u>"Mugspot Can Find AFace In The Crowd Face-Recognition Software Prepares To Go To</u> <u>Work In The Streets"</u>. *ScienceDaily*. November 12, 1997. Retrieved November 6, 2007.
- Malay K. Kundu; Sushmita Mitra; Debasis Mazumdar; Sankar K. Pal, eds. (2012). Perception and Machine Intelligence: First Indo-Japan Conference, PerMIn 2012, Kolkata, India, January 12–13, 2011, Proceedings. Springer Science & Business Media.p. 29. ISBN 9783642273865.
- 22. Li, Stan Z.; Jain, Anil K. (2005). *Handbook of Face Recognition*. Springer Science & Business Media. pp. 14–15. ISBN 9780387405957.
- 23. Kumar Datta, Asit; Datta, Madhura; Kumar Banerjee, Pradipta (2015). *Face Detection and Recognition: Theory and Practice*. CRC. p. 123. ISBN 9781482226577.
- 24. Li, Stan Z.; Jain, Anil K. (2005). *Handbook of Face Recognition*. Springer Science & Business Media. p. 1. ISBN 9780387405957.
- 25. Li, Stan Z.; Jain, Anil K. (2005). *Handbook of Face Recognition*. Springer Science & Business Media. p. 2. ISBN 9780387405957.
- 26. <u>"Airport Facial Recognition Passenger Flow Management"</u>. *hrsid.com*.
- 27. Jump up to:

a b c Bonsor, K. (September 4, 2001). <u>"How Facial Recognition Systems Work"</u>. Retrieved June 2, 2008.

- 28. Smith, Kelly. "Face Recognition" (PDF). Retrieved June 4, 2008.
- R. Brunelli and T. Poggio, "Face Recognition: Features versus Templates", IEEE Trans. on PAMI, 1993, (15)10:1042–1052
- R. Brunelli, Template Matching Techniques in Computer Vision: Theory and Practice, Wiley, ISBN 978-0-470-51706-2, 2009 ([1] TM book)
- Zhang, David; Jain, Anil (2006). Advances in Biometrics: International Conference, ICB 2006, Hong Kong, China, January 5–7, 2006, Proceedings. Berlin: Springer Science & Business Media. p. 183. ISBN 9783540311119.
- 32. "A Study on the Design and Implementation of Facial Recognition Application System". *International Journal of Bio-Science and Bio-Technology.*
- Harry Wechsler (2009). Reliable Face Recognition Methods: System Design, Implementation and Evaluation. Springer Science & Business Media. p. 196. ISBN 9780387384641.
- Jump up to:
 a b c d Williams, Mark. <u>"Better Face-Recognition Software"</u>. Retrieved June 2, 2008.
- Crawford, Mark. "Facial recognition progress report". SPIE Newsroom. Retrieved October 6, 2011.